



PRESENTATION
1 JANUARY-31 MARCH
2022



Today's presenters





Tobias Sjögren, CEO

Background: Former CEO of White Wolf Entertainment, previous positions at Paradox Interactive, Stardoll and international video game agency DDM Agency. Head of DICE Stockholm's studio while the first Battlefield game was released.



Mats Juhl, CFO

Background: CFO of Mips AB (publ.), CFO of Tengbomgruppen AB, CFO of Sweden Arena Management KB (Friends Arena), Finance Director at Ticnet AB, Finance Manager at Enea AB (publ.).



- HIGHLIGHTS
- STARBREEZE & STRATEGY
- THE BUSINESS
- FINANCIALS

Stepping up to the next level



Summary Q1

- PAYDAY 3, Development according to plan
- PAYDAY 2, MAU + 800k in line with previous year
- PAYDAY 2, facing high growth numbers in 2021, hence a decrease in Q1 2022
- New IP, we have started the development of a new IP for future game release



HIGHLIGHTS

Summary Q1

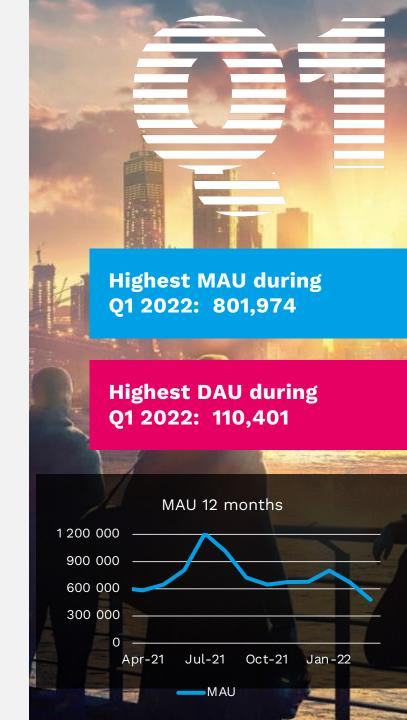
- Net sales growth -15.7%
 - PAYDAY -13.4%
- · Adj. EBITDA* decrease SEK -18.0m
- Profit before tax decrease SEK -19.5m

Significant events after the end of the period

No significant events after the period

SEKm	Q1 2022	Q1 2021	R12M	2021
Net sales	23,532	27,923	121,299	125,689
EBITDA	4,554	22,595	-11,742	6,268
EBITDA adjusted	4,554	22,595	56,914	74,940
Profit before tax	-23,773	-4,248	-126,108	-105,226
Cashflow from op.	19,243	28,524	64,586	73,868

^{*} Adjusted EBITDA, adjusted for PopReach licensing agreement in Q2 2021.





STARBREEZE & STRATEGY

Long-term game developer, with a big community

- Owns one of the strongest brands in the games industry – PAYDAY
- Focuses on its core business of developing great games for PC and console
- Proven track record in developing long-term value for its games
- Experienced management team and a growing, international game development organization
- Stable financial foundation and positive cash flow from PAYDAY 2
- Started the next phase to develop Starbreeze into a self-publishing game developer with multiple games in production and on the market



Create value beyond the gaming experience


The four pillars for success

Developing games, IP and beyond

Games as a Service

A co-creating community

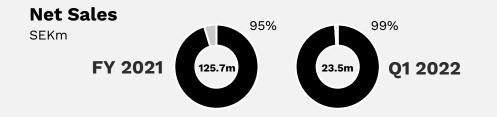
The place to be

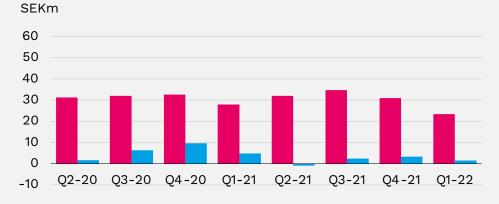





Net Sales and EBITDA





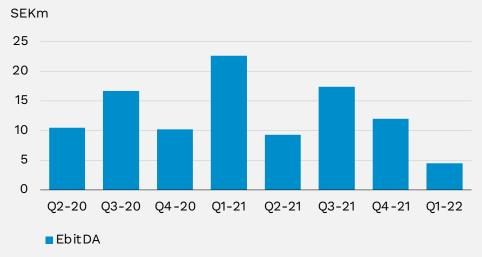




EBITDA*

SEKm

2021 FY: SEK 74.9m 2022 Q1: SEK 4.6m



^{*} Adjusted EBITDA, adjusted for PopReach licensing agreement in Q2 2021.



THE BUSINESS

The PAYDAY franchise

Co-op for PC and console

PAYDAY franchise in gross sales

>300m USD

Installed base

>36,000,000

DLCS and updates

>220

Steam community members

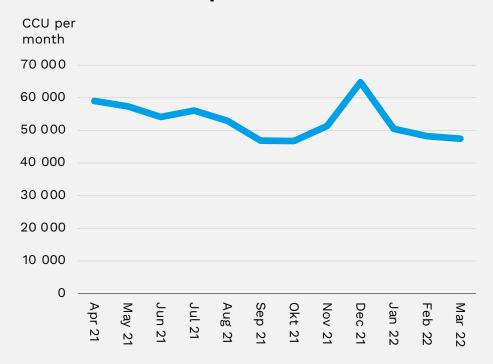
>7,900,000



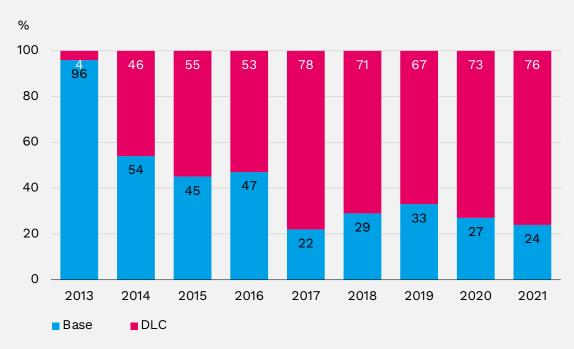
PAYDAY 2 - KPI development



PAYDAY-Peak CCU per month



PAYDAY 2- Base game vs DLC split PD2 Steam launch to date1



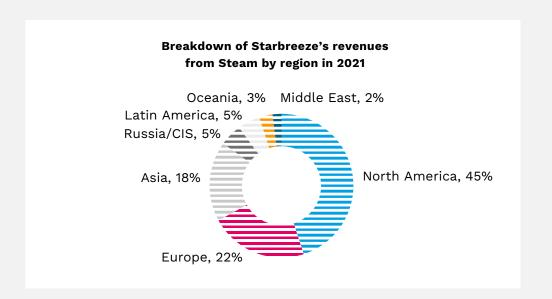
¹⁾ Share of net sales from PAYDAY 2 base games (all units and formats) vs. net sales from PAYDAY 2 DLCs (all units and PC).



THE BUSINESS

A big community creates opportunities

A key factor in PAYDAY's success is the involvement of players in the product, which includes maintaining a close dialogue between developers and fans







Strong foundation for a successful launch of PAYDAY 3









A strong franchise built over eight years

Large installed base

>36,000,000 installed base

>220

DLCs and updates

Strong Reviews

89/100

Current steam rating

95/100

Steam rating the past 30 days

>360,000

No. of Steam ratings

Well established Community

7,900,000

Steam community members

Launch of PAYDAY 3

Multiple platforms

Simultaneous launch on PC and console (PAYDAY 2 launched on PC first)





Games as a service

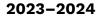
A game designed around content updates, new functionality added on a frequent basis and community services



THE BUSINESS

A solid foundation to deliver and grow

Roadmap



2025 and beyond

Core focus creates capacity for growth ...

• Secure PD3 development and quality

2022

- Continued monetization of PD2 DLC
- Develop and implement Starbreeze
 Accounts enhanced, multi-platform community
- Expand game production capabilities
- Expanding IP portfolio

- Launch of PD3 and focus on LTV creation
- New IPs in production (developed, acquired and/or licensed)

... into a broadened IP

• Multi-IP community

portfolio ...

• Leveraging transmedia partnership(s)

... to become a GaaS leader – building games, IP and beyond.

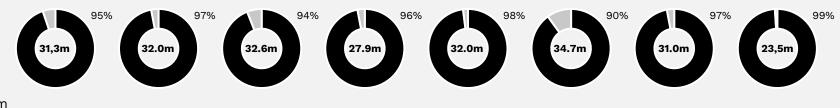
- Self-publishing
- Several games on the market
- PD3 continuous monetization
- Co-creation
- Building franchises beyond our games

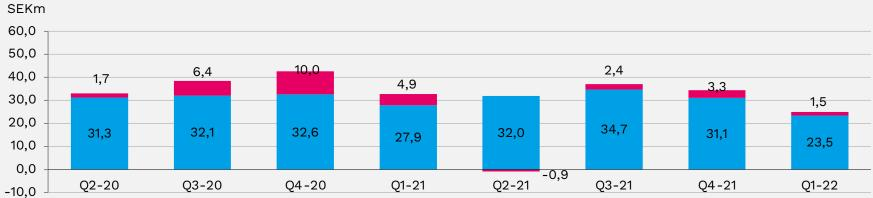




FINANCIALS

Revenue development – growth in PAYDAY






- Net sales for Q1
 2022 totaled to SEK
 23.5m compared to
 SEK 27.9m in Q1
 2021.
- PAYDAY negative growth of -13.4% Q1 2022, compared to Q1 2021.
- Other revenue mainly relates to currency effects.

- Other revenueNet sales
- PAYDAY 2 share of net sales, % and SEKm
- Other share of net sales, %



FINANCIALS

Operating expenses



Cost base development

SEKm	NOTE	Q1-22	Q1-21	2021
Direct costs	A	13,965	11,590	56,302
% of net sales		59%	42%	45%
Selling and marketing costs	B	3,319	2,386	12,946
% of net sales		14%	9%	10%
Administrative expenses	0	17,634	10,744	51,159
% of net sales		75%	38%	41%
Other expenses	D	-	-	68,672
% of net sales		-	-	55%
Number of employees at the end of the period		150	133	138
Average number of employees		147	130	135
Source: Company Information.				

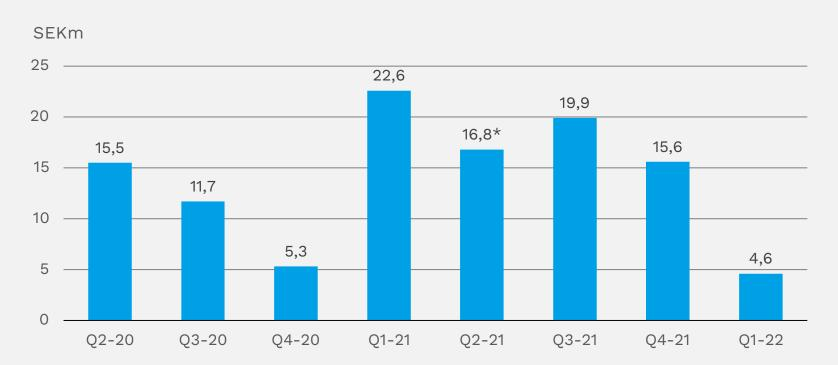
- Direct costs for Q1'22 amounted to SEK 14,0m, compared to SEK 11.6m in Q1'21, and consist of costs related to game production and game development. 10.5 million of direct cost relates to amortization and depreciation in the period. The increase is mainly due to higher royalty payments and personnel expenses that are not activated.
- Selling and marketing costs amounted to SEK 3.3m, compared to SEK 2.3m in Q1'21. The increase mainly relates to marketing activities.
- Administrative expenses amounted to SEK 17.6m, compared to SEK 10.7m in Q1'21, and refer to items including office costs and payroll for employees who do not work in game production or marketing. The increase is mainly due to higher office expenses and payroll expenses regarding our PAYDAY 3 LTI (long term incentive) program for all staff.
- Other expenses in 2021 refers to earlier development expenses for PAYDAY Crime War being expensed due to license agreement with PopReach.
- We continue to grow the development organization and the number of employees have increased by 12 during the period. The development team for PAYDAY 3 will peak in size during 2022.



FINANCIALS

EBITDA development





- *Adjusted EBITDA, adjusted for one time effect related to PopReach licensing agreement in Q2 2021.
- EBITDA in Q1 2022 mainly impacted by lower sales, higher personell cost for LTI, non activated personell costs and increase in royalty payments compared to 2021.

Balance sheet



Assets

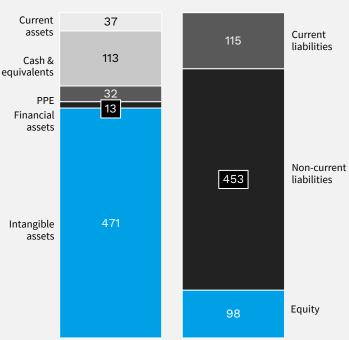
- Intangible assets amounted to Non-current liabilities SEK 471m and primarily consists of IP rights SEK 192.9m, capitalized costs for own game and technology development SEK 230.4 and Goodwill SEK 43.4m.
- PPE (property, plant and equipment relates to Right of use assets of SEK 30.0 m and IT and other equipment of SEK 2.0m
- Financial assets mainly consists of deferred tax of SEK 7.1m.
- · Current assets consists of
- Cash and equivalents of SEK 112.6m
- Prepaid expenses and accrued income of SEK 30.6m
- Trades and other receivables of SEK 4.8m
- Current lease receivable of SEK 1.9m

Liabilities

- amounted to SEK 453m. compared to 338m in 2021, including
- Convertible debt of SEK 333.2m
- Financing liability to Koch of SEK 92.0m
- Lease liabilities of SEK 16.9m
- Other prepaid royalty SEK 10.9m
- · Current liabilities amounted to SEK 114.9m, compared to 151.9m in 2021
- Trade and other payables of SEK 63.6m, compared to SEK 101.5m in 2021.
- Accrued expenses and deferred income SEK 33.4m.
- Lease contracts SFK 17.9m.

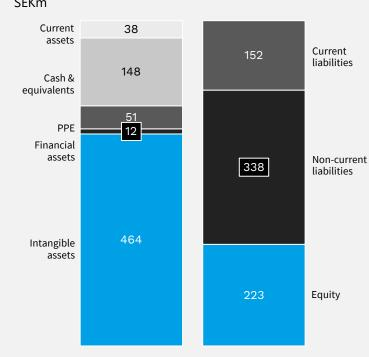
As per March 31, 2022

SFKm



As per March 31, 2021

SFKm





Cashflow development



- Operating activities after changes in working capital, SEK 19.2m
- 2 Investing activities, SEK -31,2m
- Financing activities, SEK -4,1m



*Cash and cash equivalents







THANK YOU!